Woven Together 2019

Durham, NC





Thursday 1 pm-3 pm

Paper Stars Ann Bowers

If you've always wanted to learn how to make these 3-dimensional stars, try out this class! Good directions will be provided as Anne shows you how to make them. One star will be made in class - paper for 2 additional stars will be

Mini Bonus	D 4"
All Levels	\$20



Thursday 1 pm-3 pm

Princess Crown Julie Kleinrath

Woven on a wood base over a mold included with the class. Woven in a continuous weave pattern using space dyed reed. The basket is finished with a waxed linen lashing and 3 stacked beads. The lashing technique is a little tricky but sure is pretty when it is done. An assortment of space dyed reed and coordinating beads will be available to

Mini Bonus	D 4" H 6"
Beg/Int	\$35



Six Decorative Handle Wrap **Techniques** Pati English

Select two handle wrap designs and two oak handles of various sizes. Six designs included in the pattern: newest Triple-Triple Braid Weave, Ti-Twine Diagonal Wrap, Triple Braid Cane Wrap with new Dyed Handle Grip, Chevron Arrow a.k.a. Flying Geese Wrap, Double Cane Braid Wrap, and Twill Wrap. Add that special touch to your handwoven baskets with comfortable and decorative handles.

Mini Bonus	W 8-10" H 12-14"
All Levels	\$44



THMB06

Thursday 1 pm-3 pm

Ms. Philo Rose Karen Kotecki

Ms. Philo Rose is another philodendron embellishment to add to your tool kit. Learn to soak, twist, and fold philodendron sheaths into these charming flowers. Some hand-strength and stitching required to secure folds. Technique will transfer to other naturals and even ribbon. Four philo sheaths included.

Mini Bonus	W 13/4" L 4"
All Levels	\$35

Durham, NC



THMB11

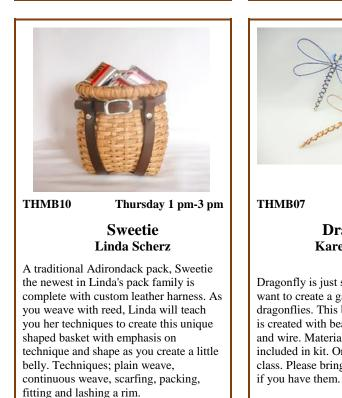
Thursday 1 pm-3pm

\$23

How to Make a Wrapped **Start with Pine Needles** Pamela Zimmerman

Tired of always needing a "start" for coiling? Learn to make a basket "from nothing." This is the perfect spiral beginning traditional in many native forms. Work intensively on this technique, make as many starts as you can, coil the baskets later. (ONLY the start is made in class, not a basket.) Class includes a computer CD with video files to take home. Mini Bonus D 2"

All Levels



Mini Bonus	W 3" L 21/4 H 41/4"
All Levels	\$34



THMB08

Thursday 1 pm-3 pm

Napkin/Cookie Board **Marilyn Parr**

Cute napkin holder makes a great gift! Made on a cutting board shape but will hold regular sized napkins, cookies, crackers, rolls, or whatever snack you would like to share. Use round reed for spokes, add some triple twine and flat reed. Finish with a braid that has a little different twist to it. Super easy and fast to weave.

Mini Bonus	H 8 1/2" L 11 1/2" H 3 1/2"
All Levels	\$35





Mini Bonus

All Levels

Woven Together 2019

Durham, NC



TH419


Thursday 1 pm-5 pm

Turtle Wall Art Karen Garren/Lisa Sowers

This eye catching dimensional turtle is designed using a hand-made pottery center and coiling glycerin prepared long leaf pine needles and sweet grass. Student will learn pine needle basketry basics including the basic stitch, wheat stitch and how to add the legs, head & tail. Great class for those new to coiling. This will be a treasure for your basket collection! Small scissors are the only tool needed.

4 Hours	L 9" H 2" D 6"
All Levels	\$55

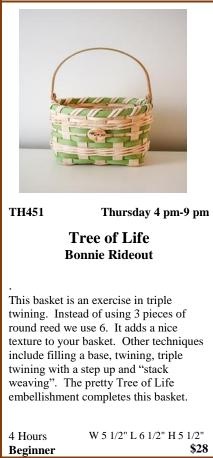


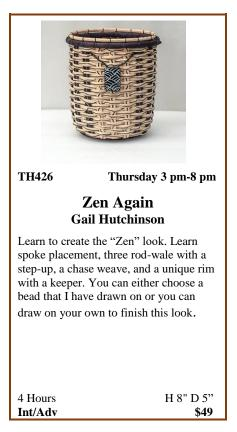



Daisy Bowl Karen Garren/Lisa Sowers

Learn to coil a pine needle rim with a twist on a lovely hand thrown pottery bowl. Five daisies surround the bowl which is finished with a soft green glaze. The basic stitch using waxed linen thread will be taught as well as other pine needle coiling techniques! A great class for those who are new to coiling.

4 Hours	H 5" D 6"
All Levels	\$60





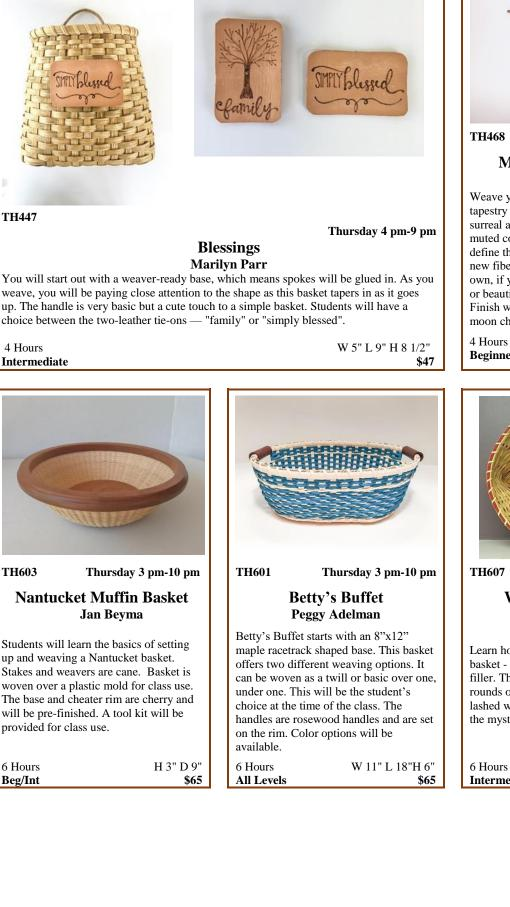


Basket woven on gourd that is prepared, cleaned, drilled, spokes inserted, ready for weaving with sisal, jute, round reed and thread. Students will get to try their hand at stamp printing with permanent inks in three natural tones that work well with the weaving patterns, of twining and triple twine. A double woven border completes this vessel. An apron, vinyl gloves need to be brought by students if you have allergies.

4 Hours	W 8"L 8" H 7" D 9"
Beg/Int	\$45

14

Woven Together 2019





Thursday 4 pm-9 pm

Moonscape Tapestry Pamela Zimmerman

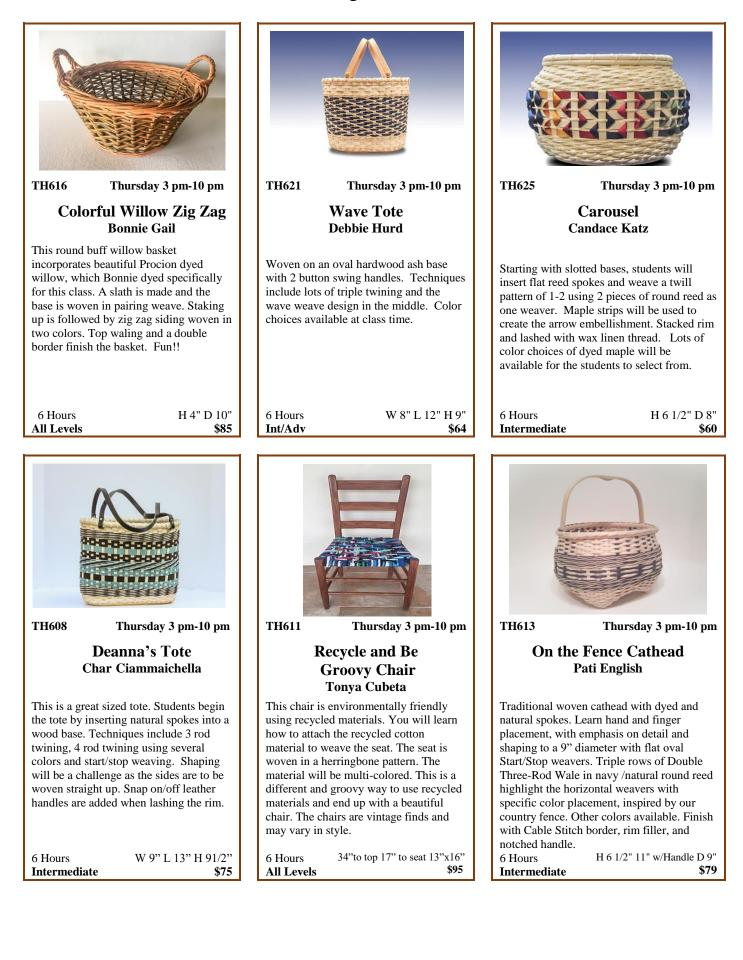
Weave your own personal moonscape tapestry to hang on the wall. Make it as surreal as you desire! Use bright or muted colors, learn to make hills and define them. A plethora of recycled and new fibers are provided, but bring your own, if you like! Hang from driftwood, or beautiful creamy peeled branch. Finish with Pamela's unique handmade moon charms. May want light/magnifier.

Hours	4" W L3" Total 9":	x9" with
Beginner	fringe and stick	\$58

-10 pm	TH607 Thursday 3 pm-10 pm	
-io pin		
	Woven Star Basket	
	Ann Bowers	
2" basket ns. It ver one, t's e are set	Learn how to weave the classic star basket - using colorful overlays and rim filler. The basket sits on 6 points and rounds out as the sides are woven. Rim is lashed with cane. Let Anne help you take the mystery out of this base.	
.8"H 6" \$65	6 Hours H 3 1/2" D 11" Intermediate \$65	

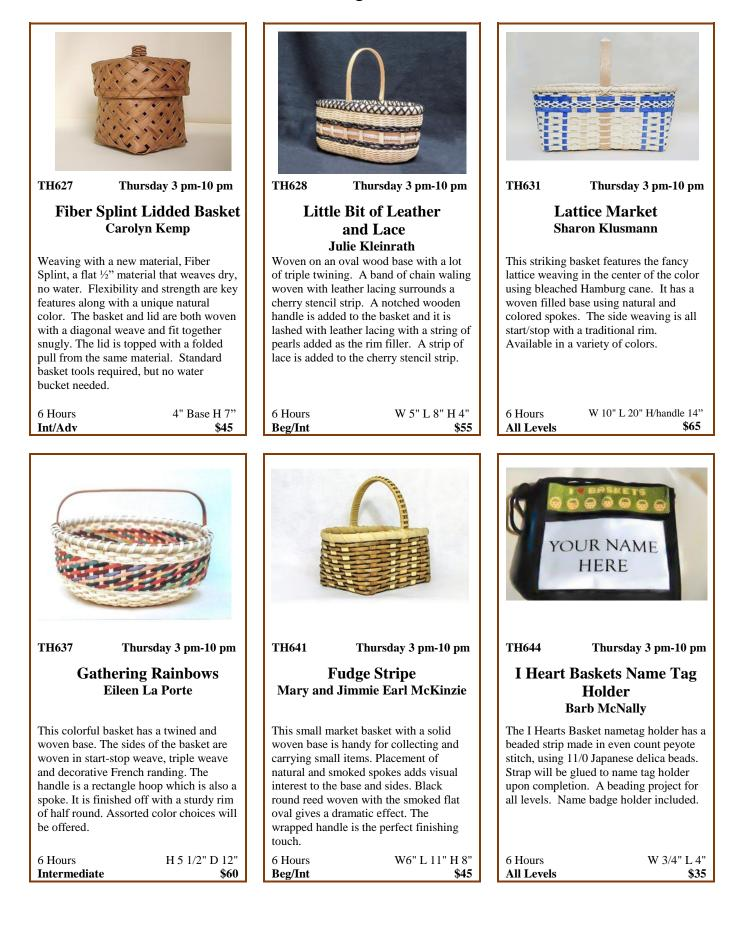
Woven Together 2019

Durham, NC




Woven Together 2019

Durham, NC



Woven Together 2019

Durham, NC



6 Hours	H 12' D 12 1/2"
All Levels	\$65



TH656

Thursday 3 pm-10 pm

Danny's Rubbish Elaine Sinclair

This is wonderful addition to your kitchen. Several hours went into constructing this rubbish container with a swing lid. 3 garbage cans will be shared in class to get that perfect fit or student may contact teacher to get particulars to purchase their own. Very nice wood base is 12"L x 9"W.

6 Hours	W 9 1/2" L 17" H 24 w/o lid
Advanced	\$97



Thursday 3 pm-10 pm

Yarn Billy Owens

TH648

TH658

6 Hours

All Levels

The Yarn is made of hand split white oak trees I select, cut and prepare by hand using homemade/primitive tools my Dad made and used. It has a woven "Working" bottom, 2 loop handles and is woven on a mold. I will share all things concerning the Ozark method of basketry. Everyone should finish in class.

6 Hours	H 81/2" D 12"
All Levels	\$75

Thursday 3 pm-10 pm

W 12" L 12" H 8"

\$40

Square Feet

Selena Straughn

keeping it while weaving start/stop rows.

Add some 4 rod wale (2/2), a wide strip

and over lays. The rim is traditional rim

with a double X lashing. The wrapped

X's created in the middle of each side

make it stand out. Insert wooden feet

and you have a useful chair side basket. Color selection will be available.

Woven base with fillers. Focus on

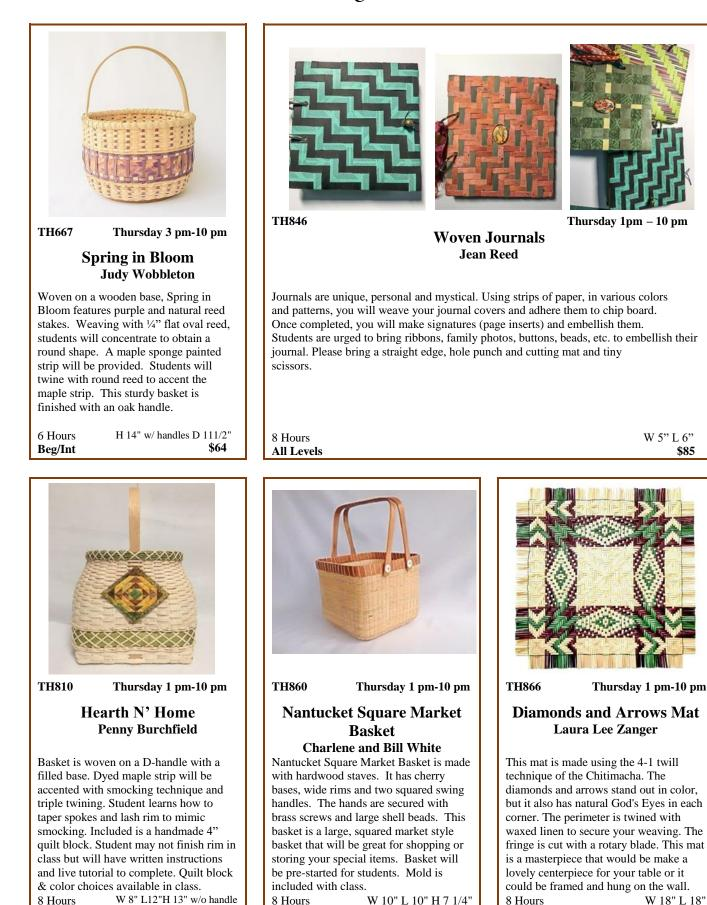


This little pouch necklace is fun to weave in a random pattern or create a scene. Students will have a variety of colors and materials to choose from. Twine, reverse twine, increase, embellish and make it yours. Give your pouch two different looks with different patterns on each side. The rim is a simple braided rim with fringe on the outside. Complete with a cotton cord neck cord. 6 Hours W 1/2" L 2 1/4" H 1 3/4" All Levels \$32

TheseThursday 3 pm-10 pmTheseThursday 3 pm-10 pmMain and a colored base plate. Adds
color to any room.Set HoursStafe of an of colored base plate. Adds
color to any room.

Int/Adv

Woven Together 2019



Advanced

\$85

\$149

\$65

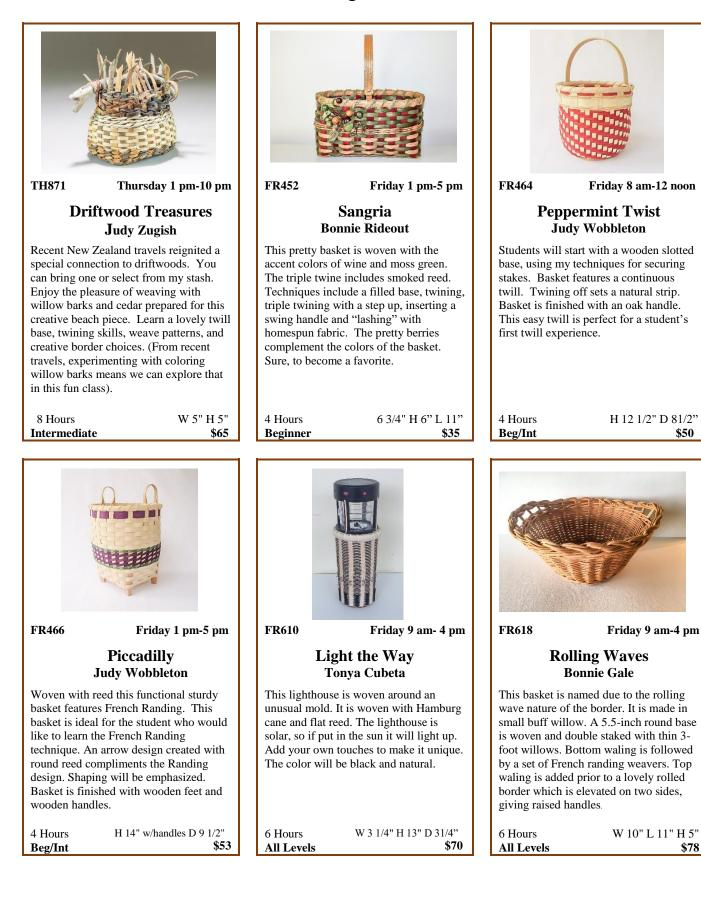
All Levels

Woven Together 2019


Durham, NC

\$50

\$78



Woven Together 2019



wonderful contrast. Techniques used are: 4-rod wale, 2/1 continuous twill, crossstitch and double lashed rim. A choice of embellishment at class time.

6 Hours	W 7" L 11" H 5	1/2"
Intermediate		\$55



Shaping is stressed to create a flat bottom round basket and achieve a great form. Finish with two side wrapped handles and a sturdy rim of half round. You can choose to weave this classic basket in natural or I will have some dyed weavers if you should choose to add some color.

H 4" D 13" 6 Hours Beg/Int \$50



Friday 9 am – 4 pm

Acorn Basket **Carolyn Kemp**

Students will weave this small acorn shaped basket with a "cap" using brown ash stakes, raffia weavers, waxed thread, reed and sweetgrass. Perfect to hang on the Christmas tree or add to your miniature collection of baskets. Standard basket tools are required with small clips, small water container and small packer or awl. 6 Hours W 2" L 2" H 3"

Int/Adv



Woven on a wood base over a mold included with the class. Woven in round reed, adding a band of space dyed reed as you weave. Finally, the basket is finished with a full matchstick rim. Many color choices for the space dyed reed will be available to choose from.

6 Hours	H 4" D 5"
Beg/Int	\$50

(

1

\$55



FR649 Friday 9 pm-4 pm **Small Williamsburg Billy Owens** The Small Williamsburg is made of hand split white oak trees I select, cut and prepare by hand using homemade/primitive tools my Dad made and used. It has a woven "Herringbone" bottom, a round top that is woven on a mold with a solid handle. I will share all things concerning the Ozark method of basketry. Everyone should finish in class. W 8" L 8" H 8 1/2" D 12" 6 Hours All Levels \$75

Woven Together 2019





FR659

Friday 9 am-4 pm

\$48

Lavender Fields Selena Straughn

Lavender will be hand painted (by fellow weaver) on a 12" EZ D Handle. Create woven bottom adding diagonal pieces. Basic start/stop rows, add in a purple braid and paired triple twine rows. Add some purple wraps for accent. Bring the lavender color to the top of the handle with a simple handle wrap. Tie on some dried lavender and enjoy.

6 Hours Intermediate



FR657

Friday 9 am-4 pm

Oh! Christmas Tree **Elaine Sinclair**

A very lovely addition to your Christmas décor. Students will do twining, over/under weave while shaping the tree. Adding ribs will be taught. At base students will do a rewoven border with a ruffle. A strand of battery operated lights and star will be included.

6 Hours	H 18" D 26" bottom
Beg/Int	\$45



W 121/2" L 1 4" 12" w/ handle 5" w/o

Heart Light Pamela Zimmerman

Great for a wedding or just fun décor, this heart has lights woven right in. We'll use both wicker and random weaving to make our heart shape. Clear or white light strands are used (photo taken with dark colored lights for contrast).

6 Hours	W 20" L 20" H 4"
Beg/Int	\$65



Complete with a traditional rim, braid cord for rim filler, and lash with cord or a folded rim made with the spokes. Weave with colors pictured or contact Linda to select colors.

6 Hours	H 3 1/4" D 5 1/4"
All levels	\$38



Friday 9 am-4 pm

Cottage #5 Round Swing Eric Taylor

New this year is the beginning of The Cottage Round Swing Set. This is the five-inch size. Mold woven with hand pounded brown ash uprights and weavers. This basket is finished with a cherry swing handle and rims.

6 Hours	H 8" D 5"
Beg/Int	\$120





Friday 9 am-4pm

W 7" L 7" H 7" D 7"

\$50

FR665

Woven Tip Over **Debbie Wilson**

This basket is constructed on a gourd base that is cleaned, drilled, slotted and dyed. Flat spokes will be glued in ready to go. Featuring twining, 3 rod wale, 4 rod wale done with round reed on the base of the gourd. A border of round reed coiling holds the spokes that have been inserted back into the gourd. The coiling is overlaid with a slanted bend that enhances the tipped appearance.

6 Hours Int/Adv



FR807

Friday 8 am- 5 pm

Large Nantucket Fruit Bowl Jan Beyma

Students will learn to start and finish a Nantucket basket by inserting the cane staves into the base. They will also learn to incorporate a twill pattern in the basket with cane weavers. Basket is woven over a large acrylic bowl mold. Mold is for class use only. Cherry base and cheater rim will be pre-finished. Tool kit will be provided for class use.

8 Hours	H 6" D 9"
Intermediate	\$85



FR809

Friday 8 am-5 pm

Flat Bottom Egg Basket Ann Bowers

This uniquely shaped basket is a must for rib aficionados! Using a rectangular and a round hoop, students will use dyed, pre-shaped ribs to create this basket. Skills include weaving an 'ear', placing primary and secondary ribs and making a neat decrease. All students may not complete in class but will learn what they need to complete at home. * Bring sharpened knife to class.

8 Hours	W 15" H 13" D 8"	8 Hours
Advanced	\$100	Intermediate



Totally Twilled Tote Peggy Adelman

Totally Twilled Tote is woven using a 2x1 twill pattern to create the base as well as the sides. The color placement will be left up to the weaver. Shaping will be stressed. There are 30" leather handles attached at the rim. Color options will be available.

8 Hours	W 8" L 16" H 11"
All levels	\$65



Woven Together 2019



Intermediate



8 Hours	H 7 1/2"D 7"
Int/Adv	\$80



Vievo's

Filuay o ani -5 pi

Vieve's Bowl Jenny Elzy

Woven on a wooden pedestal base and is pre-started. Weaving will consist of a twill pattern, triple twining, continuous chase weave, and a braided border. Lots to learn in this one basket. This basket is prestarted.

8 Hours	H 7" D 13"
Beg/Int	\$57



FR823

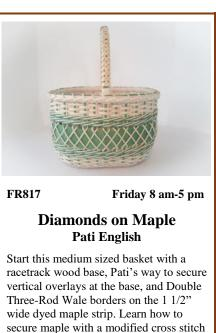
\$99

Friday 8 am-5 pm

Debbie's Double Diamond Gail Hutchinson

This wooden bottom basket is full of color. Learn three rod-wale with a stepup, and a 1-2 twill. Add a false rim and two kinds of diamonds to complete this basket. There will be several color choices. This is a very strong sturdy basket.

8 Hours	H 6 1/2" D 13"
Int/Adv	\$65



creating "Diamonds on Maple". Finish with dyed Rim Filler, Cable Stitch Border, and Double Strand Braid Handle Wrap to complement the maple strip.

8 Hours	W 8" L 12" H 6" 1	2 " w/
Intermediate	Handle	\$89



Woven Together 2019



FR835

Friday 8 am – 5 pm

Quilted Karen Kotecki

This intriguing basket starts on a wood base with a narrow slot. The spokes will be inserted. Continuous weave creates the quilted stacks of diamonds. Attention to tension, counting, graph reading, and shaping are essential. Spokes are glued to the rim row and lashed with poly cord.

8 Hours Advanced



FR838

Friday 8 am-5 pm

River Canyon Mary and Jimmie Earl McKinzie

This large robust basket has a filled base and features sides woven with natural reed and a twill pattern of dyed weavers framed by triple twining. The basket is finished with overlays and two swing flat top push-in handles. The end result is a striking and useful basket.

8 Hours	W 11" L 20" H 18"
Intermediate	\$95



FR841

Friday 8 am-5 pm

H 6 1/2" D 11"

\$85

Simply Williamsburg Becki Newsome

Woven on a solid base. Start/stop weaving is used, with ends of the basket being stacked to give the basket its shape. Triple twining gives the basket some accent color. Choice of color combinations. The rim is woven in the Gretchen style. Enough time is allowed in class for everyone to complete the rim. It is a very simple weave that just looks difficult.

W 12 1/2" L 17" H 13" 8 Hours Int/Adv \$68



This rich looking basket begins with a rectangular wooden base. The two main techniques taught are triple twining and continuous cross-stitching. Shaping is emphasized and you will rim with a V technique using waxed linen and adding black leather handles.

8 Hours	W 9"L 10"H/handles 91/2"
Intermediate	\$85



FR843

Friday 8 am-5 pm

Let Arrows Fly Marilyn Parr

Your oval wooden base will be weaverready with the spokes glued in. The theme of "Arrows" is carried throughout the basket with arrow triple twine, arrow twill, and even the lacing on the English braided handle is in an arrow design. Color choices will be available.

8 Hours	W 10" L 16 1/2" H 12"
Int/Adv	\$98



FR847

Friday 8 am – 5 pm Pottery Baskets with Distinction

Jean Reed

Exquisite hand thrown pottery bowls act as the base for creative and free form weaving. Using dyed and natural reed, and fibers, you will construct your basket with twining and tapestry techniques. Rims will be discussed. Some embellishments will be available. Students are urged to bring feathers, beads, buttons, and other items along to personalize your basket. No two pieces of pottery are alike and all are unique.

8 Hours All Levels W 4" L 6" H 8" D 5" \$85



26

Murd Stra	
FR855	Friday 8 am-5 pm
Reproduct	tion Shaker Bureau
	Basket
	athy Taylor
This is a repro-	duction of a Shaker fancy
	terials have been prepared
in the time-hor	nored fashion of the
Shakers. It is r	nade all in hand pounded
black ash on a	mold as were the
originals. Kee	ping the Shaker history
alive.	

8 Hours	W 5" L 7 1/2" H 7 3/4"
Intermediate	\$65



are then inserted through the weaving to help shape the roll of the top of the basket for the serpentine section. Re-positioned stakes against the base aid in the weaving of the outside wall as it brings the shape of the basket inward back to the base. Finish with inserted colorful feather pieces. There are eight colors for the reed feathers.

8 Hours Int/Adv

Beg/Int

H 10" D 10" **\$100**



\$65



Nantucket Pedestal Bowl Jan Beyma

Students will insert the cane staves into the base and weave with cane in an over under pattern over under pattern. The basket is woven over a plastic bowl provided for the class use. Cherry pedestal base and cheater rim with be pre-finished. Tool kit will be provided for class use.

4 Hours	H 3 1/2" D 5 1/2"
Beg/Int	\$55

New Happenings in 2019:

* No extra hour fees.... Take as many hours as you want

* Teacher Marketplace is at 7:30 pm-9:30 pm

* Basket Swap is at 7:00pm

* You can come and weave for only one day Friday or Saturday. Pay \$25 + open class fee (goodie bag not included) and you DONOT need to be a member of NCBA.

So, encourage other members of your guild to come, weave a basket and see how wonderful NCBA can be.





SA432 Saturday 8 am – 12 Noon Swirl Flower Bucket Julie Kleinrath

Woven on a wood base over a mold included with the class. This is a continuous weave basket that is woven with 3mm flat/oval and cotton cording. Woven in an intricate design that turns out beautiful every time. The basket is finished with a pottery swing handle and a waxed linen lashing.

H 6" D 5"
\$50

Woven Together 2019



Woven Together 2019



Braided Plaid starts with an oak Williamsburg handle. The bottom consists of dyed stakes and natural fillers. The sides are woven with dyed, natural and smoked reed. Shaping will be stressed. The rim is a double braided border. This is a fun basket. Color options will be available.

8 Hours	W11 1/2" L15" H 91/4"	
All Levels	\$60	



SA664

SA854

8 Hours

Beg/Int

Saturday 9 am- 4 pm

Black and White Debbie Wilson

Basket constructed on a black dyed gourd that has been prepared with drilled holes for spokes. Spiral slewing weave surrounds the walls of the gourd and then the stakes go through the gourd to form inner stakes that are twined and triple twined. The whole design is done in round reed, black and white, and finished off with a double woven border.

6 Hours	W 7" L 7" H 7" D 8-9"
Intermediate	\$50



W 9" L 9" H 13 " D 15" 8 Hours Intermediate \$84

18

L 20" D 2 1/2"

\$135

Woven Together 2019



8 Hours	W 10" L 14" H 6"	
Intermediate	\$69	

included.

 8 Hours
 W9"L 15"21"w/ hoop H9"

 Intermediate
 \$85

been her "go-to" tote for years. Standard

W 6" L 12" H 10"

\$85

basket tools are required.

8 Hours

Intermediate

Woven Together 2019





SA852

Josephine's Egg Elaine Sinclair

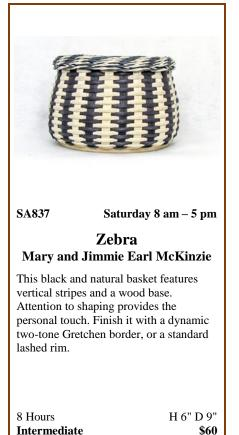
Saturday 8 am - 5 pm

Free Form

\$68

Beautiful basket to learn my technique of doing the Josephine knot. Shaping will be discussed. Various colors will be provided. Main body woven with 3/16 flat oval for more stability.

8 Hours Intermediate



3	1	1	
14 A	/// _E		
in the second se			

SA842

Saturday 8 am - 5 pm

Oak Back Pack Billy Owens

My newest basket design the Oak Back Pack is made of hand split white oak trees I select, cut and prepare by hand using homemade/primitive tools my Dad made and used. It has a woven "Herringbone" bottom, an oval top and will be double lashed. It is finished with a beautiful functional leather harness. Everyone will finish in class.

8 Hours	W 6" L 10" H 12"
All Levels	\$130



8 Hours	H 6" D 12"
Int/Adv	\$68



pattern. Discussion will be about the
finishing process with a poly and
attaching harnesses. Harnesses are made
specifically for this size snowshoe and
are of fine leather.
8 Hours W 8" L 24"

Int/Adv

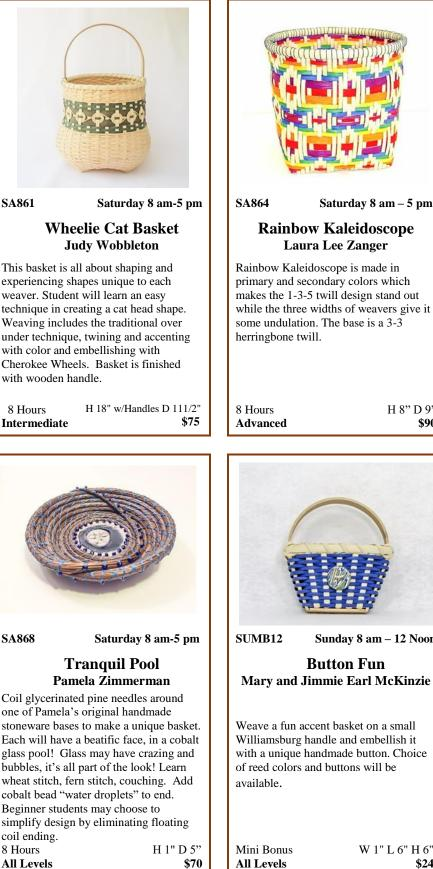
w	8	L 24
		\$150

31

Woven Together 2019

SA849 S	Saturday 8 am – 5 pm	SA853	Saturday 8 am – 5 pm	SA857	Saturday 8 am – 5 pm
	ioise Wishes da Scherz		ome Town ena Straughn		ply Cape Cod Kathy Taylor
looking to work on techniques. Base is foot. Sides are a co and quad twined ar accented with delic combination of 4 & Rim is accented wi will demonstrate he	2 7 ply waxed linen. th beads. Instructor	techniques this base add spoke Paired Triple T 3 strand braid. handles. Coup	sket with several is it. Start with slotted s, Triple Twine, Twill, wine, basic start/stop, and Basic rim with leather le color choices will be et is finished with leather	pounded black woods are An will learn how The basket is slotted cherry	made on a mold with hand k ash material. Accent herican Cherry. Students v to setup of an oval basket. easily finished with a single rim. This basket is sought of our basket customers bletop basket.
8 Hours Int/Adv	H 1 1/2" 2 3/4" \$43	8 Hours Intermediate	W 5' L 15" H 7" 12" \$58	8 Hours Intermediate	W 5 1/4" L 7 3/4" H 4 3/4" \$95
	\$43	Intermediate		Intermediate	\$95 Saturday 8 am – 5 pm Cket Anniversary Basket ene and Bill White
Int/Adv Int/Adv SA844 A large basket that in and weaver ready weaving, and shapi	\$43 Figure 10 a square wood be	Intermediate	\$58 Saturday 8 am – 5 pm Ind. Spokes will be glued, inserting overlays, stack- serted on the spokes are	Intermediate	\$95 Saturday 8 am – 5 pm Cket Anniversary Basket

Woven Together 2019





Saturday 8 am - 5 pm

Rainbow Kaleidoscope Laura Lee Zanger

Rainbow Kaleidoscope is made in primary and secondary colors which makes the 1-3-5 twill design stand out while the three widths of weavers give it some undulation. The base is a 3-3 herringbone twill.

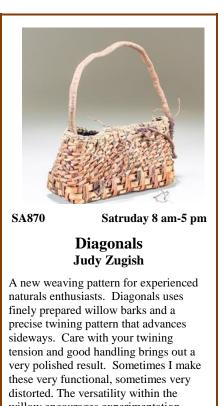
8 Hours	H 8" D 9"
Advanced	\$90

Sunday 8 am - 12 Noon


W 1" L 6" H 6"

\$24

Button Fun



nentation.
W 4" H 6'
\$65

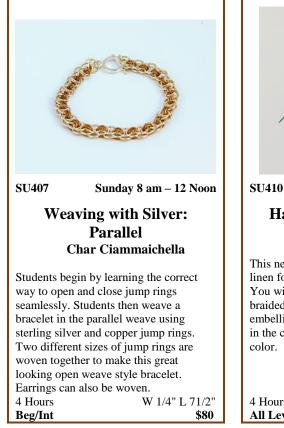


Small Gems Judy Zugish

A really fun intro class for all levels to the pleasures of willow bark for miniature pieces. We use small copper wire and open twining to expose the wrinkly aged character of the barks. A super folded border and finishing additions complete these giftable small gems.

Mini Bonus	W 1" H 2"
All Levels	\$25

Woven Together 2019





Nantucket Vanity Jar Jan Bayma

Students will learn to start and finish a Nantucket basket by inserting the cane staves into the base. They will learn to incorporate a twill pattern using cane as the weaver in the basket. Basket is woven over a jar that will remain part of the basket. Cherry base, cheater rim and lid will be pre-finished. Tool kit will be provided for class use.

4 Hours	H 4 1/2" D 3"
Intermediate	\$65



Sunday 8 am - 12 Noon

Hanging Around Necklace **Tonya Cubeta**

This necklace is constructed using wax linen for the spokes and all the weaving. You will learn different weaves and a braided border. Beads will be used for embellishment. A mold will be included in the class fee. There will be choice of color.

4 Hours	W 2" H 2"
All Levels	\$45

Cell Pocket

Jenny Elzy

Quick and easy. This is a continuous

the top to remove the possibility of

weave with a single twill. No need for a

reed rim. Cloth will be attached around

scratching the cell phone. Extra straps

and embellishments will be available to

exchange. Kits come in natural, teal, or

smoked. Please state preference. If not

W1" L 4" H 6"

\$20

stated the kit will be smoked.

SU413

4 Hours

All Levels



SU406

Sunday 8 am - 12 Noon

Grab N' Go Tote **Penny Burchfield**

Woven on an oval slotted base, this simply sweet tote is perfect for carrying minimal essentials. Weaving is pretty straight forward here, although paying attention to shaping is important. You will have the option of weave pattern and lashing with fabric strips or flat oval reed. Various prints/colors of handles will be available in class.

4 Hours	W 4" L 11" H 7"
All Levels	\$35

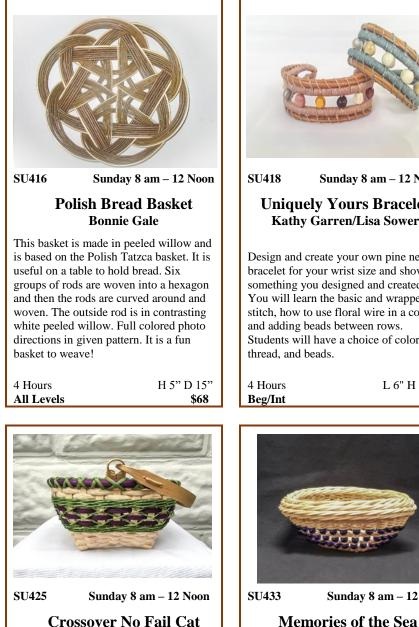


SU414

Sunday 8 am - 12 Noon

Pick 2 Mini Baskets Pati English

Pick 2 from these 5 small baskets; great hostess gifts, candy baskets, party favors, and more. Learn a variety of flat oval and round reed techniques. Select from: Racetrack Spiral, Reverse Spiral Round Reed, Mini Round Twill, Mini Elbow/Heart Wall and Open Weave Garlic Baskets. Select two colors: wine, green, yellow, purple. Pick two, you win three more as all five patterns included. W4"L 4 1/2"H 5"w/handle 4 Hours \$66 Intermediate



Learn my "no fail" cat head technique, three rod-wale with a step-up, and cross over. Choose from several color combinations. Top it off with a beautiful hand carved oak Indian swing handle.

Gail Hutchinson

4 Hours	H 5" D 8"
Int/Adv	\$52



Sunday 8 am - 12 Noon

Uniquely Yours Bracelets Kathy Garren/Lisa Sowers

Design and create your own pine needle bracelet for your wrist size and show off something you designed and created! You will learn the basic and wrapped stitch, how to use floral wire in a coil, and adding beads between rows. Students will have a choice of colored thread, and beads.

4 Hours	L 6" H 1 1/2"
Beg/Int	\$20

Sunday 8 am - 12 Noon

H 2 1/2" D 6 1/2"

\$50

Julie Kleinrath

Woven completely in round reed, this

basket features glass crow beads that are

the basket is finished with a really special

added as the basket is woven. Finally,

and easy rim! Many color choices will

be available to choose from for the crow

beads.

4 Hours

Beg/Int





SU434

Sunday 8 am - 12 Noon

Twilled Clorox Cover Sharon Klusmann

Want to cover up those Clorox Wipes so you can leave them out on your counter? Weave this continuous twilled space dyed basket to do just that. It has a wooden base and wooden lid to hide your container. Specify color choice of pastel space dyed (pictured) or autumn space dyed.

4 Hours	H 9" D 4"
All levels	\$46

Woven Together 2019



4 Hours	W 2 1/2" L 2 1/2" H 2 1/2"
All Levels	\$45



SU445 Sunday 8 am - 12 Noon **Small and Large Nesting Napkin Set Billy Owens**

2 for the price of 1: The small and large napkin baskets are made of hand split white oak trees. Woven on a mold, this basket has a woven "Herringbone" bottom and will be an added attraction to any table on any occasion. I will share all things concerning the Ozark method of basketry. Everyone should finish in class.

4 Hours	W 5&6"L 10&12" H 4"
All Levels	\$55



SU442 Sunday 8 am-12 Noon **Snack Bowl Elaine La Porte**

This useful basket begins on a wood base and is woven over a bowl. You will be able to use the bowl as a liner for the finished product. Twill continuous weave pattern with several color choices.

4 Hours	H 4 1/2" D 7"
Beg/Inter	\$40



SU446 Sunday 8 am-12 Noon Lita's Tote **Marilyn Parr**

Cute little basket is just the right size for a water bottle and snack or basic weaving tools! The base and leather handles are crafted by local Amish gentlemen. The spokes will be glued in and ready for weaving. There will be triple twine, split spokes and overlays inserted on spokes and rim, along with regular over/under weave.

4 Hours	W6" L 9 1/2" H 5"
Intermediate	\$45



SU444 Sunday 8 am - 12 Noon **Oil and Vinegar** Becki Newsome

Basket is woven on a wooden base with an attached handle in the center. This is a continuous twill weave. Emphasis will be stressed on the shaping of the basket. A rusty bow with choice of colored pips will be used for the embellishment. This is a fun, relaxing weave that everyone will enjoy (Bottles are not included).

4 Hours	W 5" L 9" H 11"
All Levels	\$40



SU449 Sunday 8 am - 12 Noon **Shaker Tape Bar Stool** Jean Reed

Extremely well crafted and sturdy, hardwood barstools that are 24" in height will be used to teach you the basic over three twill pattern, referred to as herringbone. There will be some color choices of 100% cotton Shaker tape.

4 Hours	W 13 1/2" L 18" H 24"
All Levels	\$175

Woven Together 2019



		SU427 Sunday 8 am - 12 Noon Scissor Pouch
SU469	Sunday 8 am - 12 Noon	Carolyn Kemp
	try Necklace	Students will weave this scissor or knife
Tapestry is a new weaving wave! Using a handmade, reusable tiny loom, weave your choice of bead styles, threads and recycled fibers to make a unique tapestry necklace. Select a charm from Pamela's personally handmade cache and bead soup to embellish the finished piece! Bring personal light, magnifier, sharp scissors. If you have fabric scraps or threads to incorporate, you can bring those, too!		pouch from select birch bark in a diagonal weave. The pouch is lined with a protective guard and rimed with a unique bark surface. Standard basket tools are required with small clips and small packer or awl.
4 Hours	W 3" L4"	4 Hours W 2" L 6-7"
Beginner	\$58	Int/Adv \$50
 Want to see the pictures in a larger size. Want to see more angles of many of the baskets. All these wonderful baskets can be viewed on Dropbox. It's very easy but you must sign up for dropbox and create an account. Just go to Dropbox.com Sign up with create an account: Just takes your email address and a password Dropbox does not solicit or send any kind of advertisements. If you don't go to dropbox again it will erase your account after about a year. NO fuss no muss. It will prompt you asking where you want to go. Answer shared files. Woven Together 2019 Type in the following address: https://www.dropbox.com/sh/asnr583bnv8kcpe/AADhc9ugrG-No-Q2TRspSZnka?dl=0 OR go to our facebook page: NCbasketmakers or to our web page: NCbasketmakers.com and click on this link. Here you will find all the pictures from Woven Together 2019 brochure and many more angles for many of the baskets to view in a larger scale. Hope this additional prompt will help in picking your class choices. If you have any questions please contact us at woventogether2019@gmail.com 		